

www.TURNSTILES.us / www.entrapass.com / 8641 S. Warhawk Road, Conifer, CO 80433 / 303-670-1099





SECURING THE U.S. and the GLOBE

www.TURNSTILES.us / www.entrapass.com / 8641 S. Warhawk Road, Conifer, CO 80433 / 303-670-1099

TABLE OF CONTENTS

UNPACKAGING
INSTALLATION PROCEDURE
Electrical Connection
WARRANTY AND DISCLAIMER 14-15

SECURING THE U.S. and the GLOBE

www.TURNSTILES.us / www.entrapass.com / 8641 S. Warhawk Road, Conifer, CO 80433 / 303-670-1099

UN-PACKAGING:

VERIFY YOU HAVE ALL PARTS AND HARDWARE LISTED BELOW

- 1. TURNSTILE HEADER AND CONTROL HEAD WITH LID
- 2. TURNSTILE ROTOR AND BEARING ASSEMBLY
- 3.TURNSTILE CAGE
- 4.TURNSTILE COMB
- 5. CARD READER MOUNTING PLATE(S)
- 6.INCLUDED INSTALLATION HARDWARE AND SPLINE SHAFT
- 7.TOUCH UP PAINT

INSTALLATION:

1.STARTING WITH A LEVEL CONCRETE SLAB OR EQUIVALENT, BEGIN THE LAYOUT PROCESS BY SNAPPING A CENTER LINE FOR THE TURNSTILE ENTRANCE.



SECURING THE U.S. and the GLOBE

www.TURNSTILES.us / www.entrapass.com / 8641 S. Warhawk Road, Conifer, CO 80433 / 303-670-1099





SECURING THE U.S. and the GLOBE

www.TURNSTILES.us / www.entrapass.com / 8641 S. Warhawk Road, Conifer, CO 80433 / 303-670-1099


3. FROM OUTSIDE OF CAGE MEASURE 5' 6" AND MARK. This is measurement for the outside of the comb.



4. STAND UP THE COMB ON 5' 6" MARK AND BLOCK UP WITH DUNNAGE.

SECURING THE U.S. and the GLOBE

www.TURNSTILES.us / www.entrapass.com / 8641 S. Warhawk Road, Conifer, CO 80433 / 303-670-1099



1. Note: Pay attention to labeled top and bottom of comb


5.PLACE HEADER ON TOP OF ASSEMBLY, HEADER IS CLEARLY MARKED COMB AND CAGE. USE APPROPRIATE CARRIAGE BOLTS TO MOUNT. DO NOT FULLY TIGHTEN BOLTS AT THIS POINT.

SECURING THE U.S. and the GLOBE

www.TURNSTILES.us / www.entrapass.com / 8641 S. Warhawk Road, Conifer, CO 80433 / 303-670-1099




6.ENSURE TURNSTILE IS CENTERED ON LINE, CHECK FOR SQUARE AND PLUMB.





www.TURNSTILES.us / www.entrapass.com / 8641 S. Warhawk Road, Conifer, CO 80433 / 303-670-1099

7. ONCE TURNSTILE IS IN DESIRED LOCATION AND SQUARE AND PLUMB, MARK THE HOLES FOR ANCHORING IN COMB AND CAGE.



SECURING THE U.S. and the GLOBE

www.TURNSTILES.us / www.entrapass.com / 8641 S. Warhawk Road, Conifer, CO 80433 / 303-670-1099


- 8.Drill and anchor all 5 cage and comb mounting holes. Tighten all anchors and header bolts. (You may need to shim to level depending on slab condition.
- 9.Now find the center to mount center rotor bearing. (for the AG-30-T center should be 33" from back of comb and 33" from the back of cage.



10. Using a square, on the 33" mark make a line perpindicular to your center line, place the rotor bearing mounting plate corners and mark and drill the 3/8 anchor holes.

SECURING THE U.S. and the GLOBE

www.TURNSTILES.us / www.entrapass.com / 8641 S. Warhawk Road, Conifer, CO 80433 / 303-670-1099



11. INSTALL THE BEARING ON TOP OF MOUNTING PLATE.



SECURING THE U.S. and the GLOBE

www.TURNSTILES.us / www.entrapass.com / 8641 S. Warhawk Road, Conifer, CO 80433 / 303-670-1099



13. STAND UP ROTOR ON THE BEARING, MAKE SURE TO LINE UP THE BARS WITH CENTER LINE AND INSTALL THE SPLINE SHAFT IN THE HEADER. (MAY REQUIRE TWO PEOPLE)

SECURING THE U.S. and the GLOBE

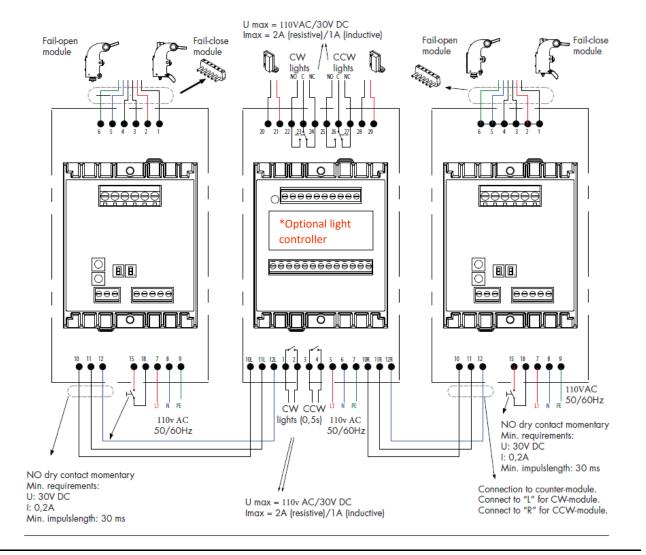
www.TURNSTILES.us / www.entrapass.com / 8641 S. Warhawk Road, Conifer, CO 80433 / 303-670-1099



TURNSTILE INSTALLATION IS NOW COMPLETE. PROCEED TO ELECTRICAL AND CARD ACCESS CONTROL. **TURNSTILES_US** SECURING THE U.S. and the GLOBE

www.TURNSTILES.us / www.entrapass.com / 8641 S. Warhawk Road, Conifer, CO 80433 / 303-670-1099

ELECTRICAL CONNECTION





www.TURNSTILES.us / www.entrapass.com / 8641 S. Warhawk Road, Conifer, CO 80433 / 303-670-1099

WARRANTY AND DISCLAIMER

WARRANTY

THIS LIMITED WARRANTY APPLIES TO PHYSICAL GOODS, AND ONLY FOR PHYSICAL GOODS, PURCHASED FROM WO.

WHAT DOES THIS LIMITED WARRANTY COVER?

THIS LIMITED WARRANTY COVERS ANY DEFECTS IN MATERIAL OR WORKMANSHIP UNDER NORMAL USE DURING THE WARRANTY PERIOD.

DURING THE WARRANTY PERIOD, WE WILL REPAIR OR REPLACE, AT NO CHARGE, PRODUCTS OR PARTS OF A PRODUCT THAT PROVES DEFECTIVE BECAUSE OF IMPROPER MATERIAL OR WORKMANSHIP, UNDER NORMAL USE AND MAINTENANCE.

WHAT WILL WE DO TO CORRECT PROBLEMS?

WE WILL REPAIR THE PRODUCT AT NO CHARGE, USING NEW OR REFURBISHED REPLACEMENT PARTS.

HOW LONG DOES THE COVERAGE LAST?

THE WARRANTY PERIOD FOR PHYSICAL GOODS PURCHASED FROM WE IS 18 MONTHS FROM THE DATE OF SHIPMENT TO THE END USER.

WHAT DOES THIS LIMITED WARRANTY NOT COVER?

THIS LIMITED WARRANTY DOES NOT COVER ANY PROBLEM THAT IS CAUSED BY:

- CONDITIONS, MALFUNCTIONS OR DAMAGE NOT RESULTING FROM DEFECTS IN MATERIAL OR WORKMANSHIP
- SHIPPING COST FOR REPAIR, OR DAMAGE FROM SHIPPING

WHAT DO YOU HAVE TO DO?

TO OBTAIN WARRANTY SERVICE, CONTACT US TO DETERMINE THE PROBLEM AND THE MOST APPROPRIATE SOLUTION FOR YOU. IF DEFECTS

ARE CONSIDERED PRODUCT MUST BE SHIPPED BY CUSTOMER TO We, if defects are covered under warranty product will be repaired and shipped back to customer by We.